











11.4.2024

Roland Bott, Sascha Schäfer, TRsystems GmbH Division unidor

5<sup>th</sup> WORKSHOP Forming and Punching

### The history of TRsystems GmbH Division unidor

#### A long road to success

#### 1948 Establishment of Kiefer KG, Uhren- und Metallwarenfabrik, Pforzheim

Formation of the brand name "UNIDOR". (watches, watch bands, bracelets, pens) In-house development of die protection systems (1976) in the stamping department due to enormous down time and production loss because of die smashes (Series UN)as well as optical Sensors for mis-feed detection

#### 1971 Sold to Thurn und Taxis

Development of more sophisticated control systems, tonnage monitoring systems and OEM solutions. Foundation of an own business division within the Thurn & Taxis group: UNIDOR Industrial electronics. Formation of a multi-functional process monitoring system: APS series: Die-protection, tonnage monitoring, control cams, automatic adjustments.

#### 1990 Takeover by Prym Group

After the Prince of Thurn & Taxis died, his wife Gloria resolved the industrial companies UNIDOR and DODUCO to the Prym group (5000 employees) First PC based control unit were developped at UNIDOR (series Aplus).

#### 1996 Takeover by TR Group

Development of more complex and ccustomized controls for the **stamping industry** and OEM solutions. In 2000 start of the compactPRESS aerea as a universal, modular and modern designed process control, In-Die quality inspection and press control system.

#### 2012 Integration into the TRsystems GmbH









## Head office is Pforzheim Freiburger Straße 3

#### TRsystems GmbH Division unidor













#### Part of TRelectronic in Trossingen

Trossingen - near to Lake Constanze / Black Forest – Our





#### Representation in the Czech Republic



#### **Headquarters**

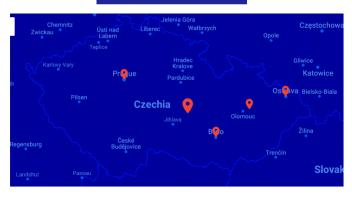
del@del.cz +420 566 657 100

> IN: 089 62 669 TAX IN: CZ 089 62 669

110 00 Prague 1 Czech Republic









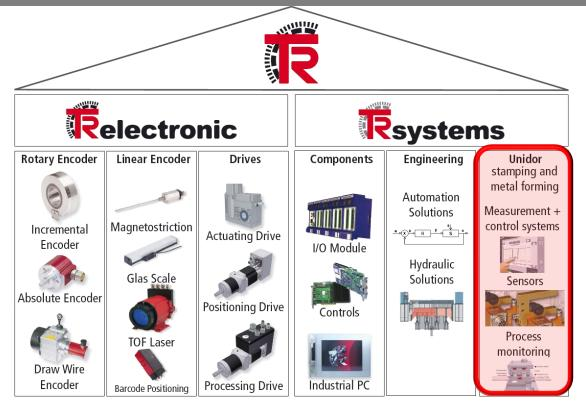






### The TR Group

#### Part of TRelectronic













#### The challenges

#### The quality requirements are getting higher and higher

- No scratches
- No marks
- No cracks
- No streaks
- The parts must be 100% measured
  - Even for parts that fall
- The economic efficiency
  - Costs must be reduced
  - 100 % documentation

# Artificial Intelligence

# **Customised monitoring**









#### Al models

- **Recognition of samples**
- Anomaly detection with optical measurement systems
- Advantages: General monitoring
- Disadvantages: The system has to be permanently relearned.
- The evaluation is not certain.
- Artificial Intelligence with neural networks
- Teaching in issues
- Detecting scratches
- Detecting cracks
- **Detecting marks** Detecting rust....









Train on issues



Fehler trainieren - Getriebeplatte










#### Evaluation of bond surfaces



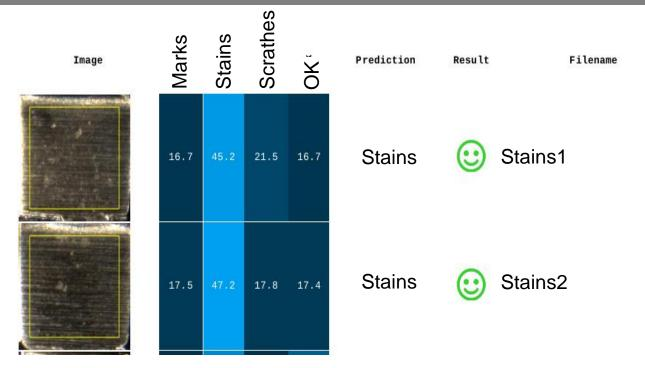








#### Evaluation of bond surfaces



Artificial Intelligence calculates the probability of issues in per cent %










The handling



M1	Pin1 - Ki Klasse	0.99
M2	Pro2 - KD KNasser	1.99
M3	Thrill - KI Klasse	2.99
MU	Pin4 (K) Klasso	2.99
MS	PinS - KI Klasso	2.00
MG	Pint - Grandmalorial	99.00
M7	Pin2 - Grundmaterial	
MA:	Pin3 - Orundmatricial	99.00
M9	Pin4 - Grandmalistal	99.00
M10	Fitter	99.0
MIII	Pm1 - Volceropatzung	311
MH2	Pinz - Unberspritzung	2.8
M12	Pin3 - Unberspellzung	2.0
MIA	Pin4 - Unberspritzung	2,0
M15	Pin5 - Unberspritzung	2.0
M10	Pin5 - Grundmaterial	99.0













#### A further example – Latch housin - Check thread passage for cracks

Datum: 03.11.2021 Prüfanweisung 13/28 Seite

Gewindetülle M6-6H (MP1-MP3)

Prüfmitteltyp: Sichtprüfung - Sichtprüfung

Merkmalsklasse: Merkmal ohne besondere Bedeutung

Fehlerklasse: Haupt

Prüffrequenz: 1/1 Stunden



#### Check thread passage for cracks

- before Visual inspection
- currently Artificial Intelligence



Latch housing – side door latch



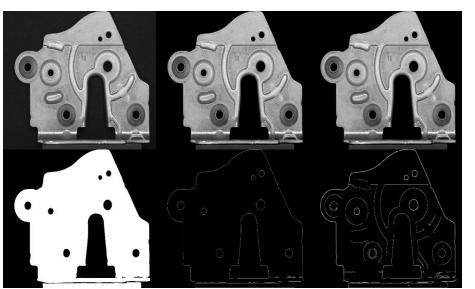






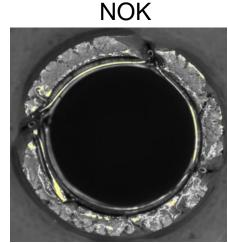
A further example – Latch housin - Check thread passage for cracks

#### Dimension / shape / position tolerance X Y



#### Classification





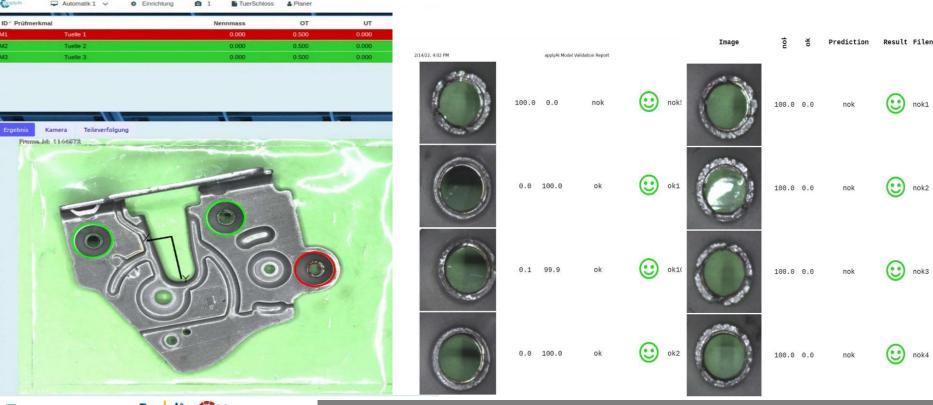








#### A further example – Latch housin - Check thread passage for cracks









03.04.2024

Cost-effective monitoring "From old to new" retrofit















## Industrielle Bildverarbeitung mit künstlicher Intelligenz

Kostengünstige Überwachung "Aus Alt mach Neu" Retrofit















Cost-effective monitoring "From old to new" retrofit

















03.04.2024

Also available as a modular system





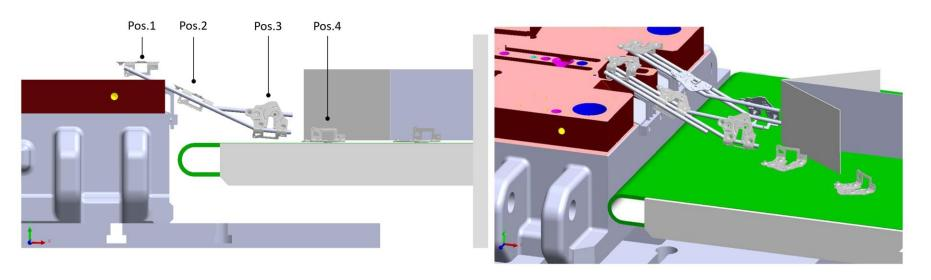






Cameras on conveyor belts

One camera system for several machines



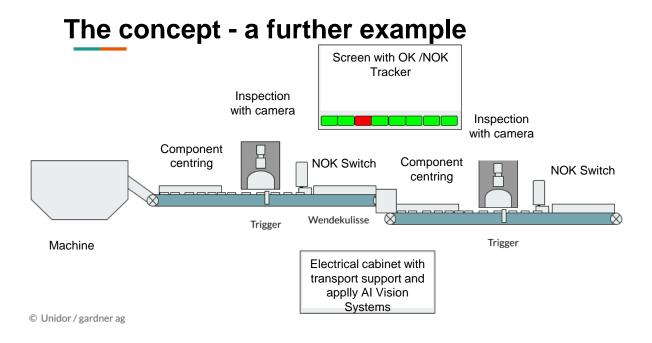








Cameras on conveyor belts












#### Cameras in the tool



- Task:
- Measurement of a contact.
- 12 dimensions must be monitored during production.

- The parts are punched out at the end of the tool.
- Stroke rate: 400 rpm









Lighting and cameras in the tool





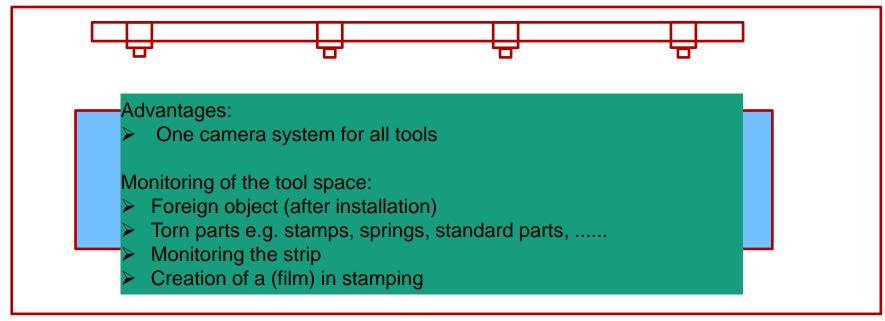






Tool space monitoring

#### Monitoring bar with 4 cameras





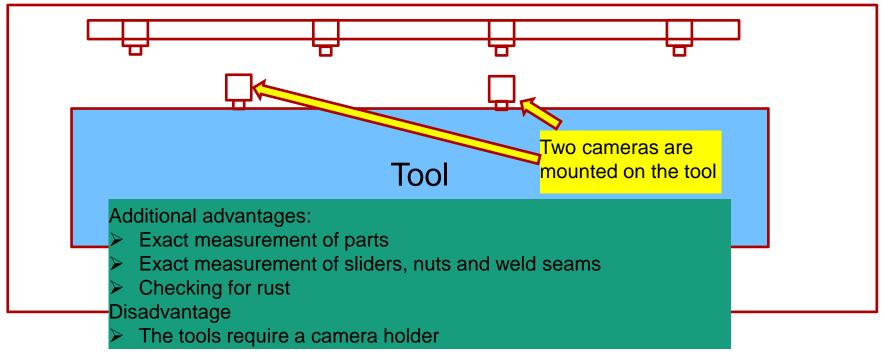






Tool space monitoring

### Monitoring bar with 4 cameras











#### Summary

Why should you buy a camera system from Trsystems unidor?

- We are the specialist for Al!
- All systems can be retrofitted with Al!
- We are able to offer customised systems!
- We have a low-cost system with high-end evaluation!
- We come from the pressing & stamping sector









We look forward to your questions









